

How To Register for Cargoes Community System (CCS)



PROCESS

Company User

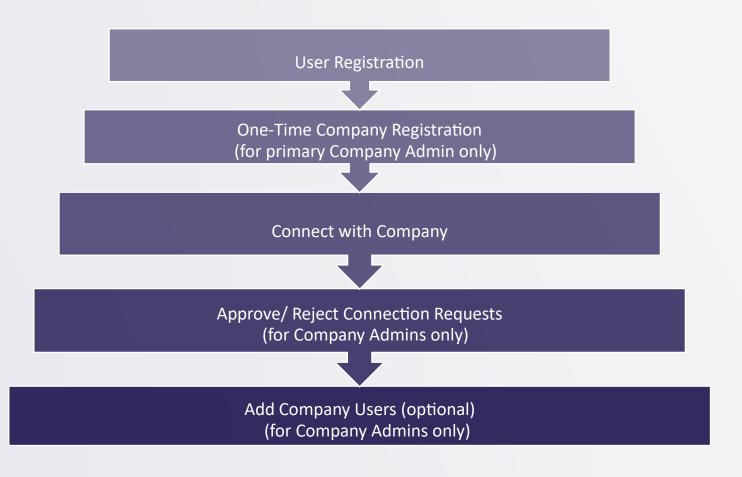
User registration

One-Time Company Registration Connect with Company Approve/ Reject Connection Requests Add Company Users (optional)

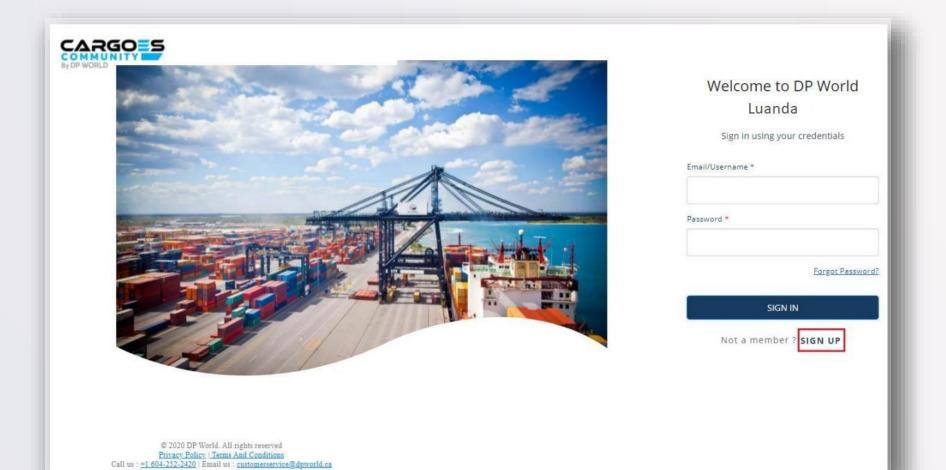
Individual
User
*For query-only access

User registration

COMPANY USER

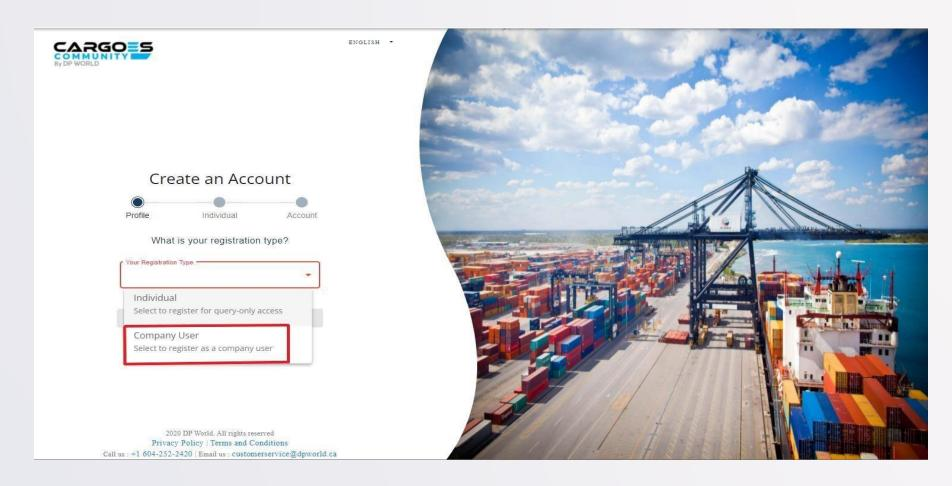


STEP 1: COMPANY USER REGISTRATION



SIGN UP

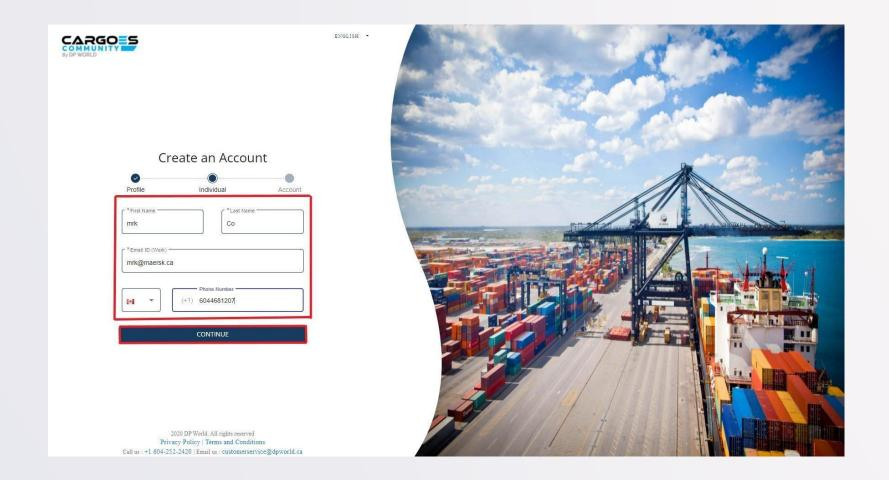






REGISTRATION TYPE

SELECT "Company User"



ENTER USER INFORMATION

Notes:

Email ID must be unique (mandatory field)

Phone Number must be unique (non-mandatory field)

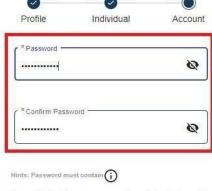








Create an Account



By continuing this process, you acknowledge that we will be processing personal data in accordance with our <u>privacy policies</u> and <u>terms of use.</u>

CONTINUE

2020 DP World. All rights reserved
Privacy Policy | Terms and Conditions
Call us: +1 604-252-2420 | Email us: customerservice@dpworld.ca



CREATE PASSWORD



PUBLIC_HEADER.EN *

Your account has been created

We have sent a verification link on your registered email address to verify

Verification link is only valid for 24hour(s)

RESEND LINK

Didn't receive an link? RESEND LINK

2020 DP World. All rights reserved Privacy Policy | Terms and Conditions

Call us : +1 604-252-2420 | Email us : customerservice@dpworld.ca





VERIFY & ACTIVATE





DP World Luanda Cargoes Community System: User Account Activation

Dear John Doe,

Thank you for registering with DP World luanda Cargoes Community System. We look forward to assisting you with your shipping container logistical needs.

Username: john.doe02

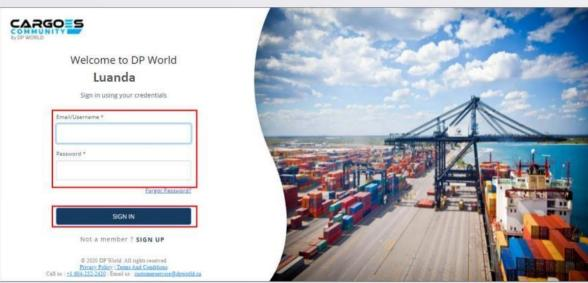
Please click on the Activate Account button below to verify your registration:

Activate Account

If you are not automatically redirected, please copy/paste the link directly into your browser. https://accountsuat.mawani.trade/login/CA?tenant=CA&tokenId=d9a4ccda-1b0e-4303-8fd6-4bef77a0aa3e&email=john.doe1@dispostable.com&userName=john.doe02

Regards, DP World Customer Service Cargoes Community System, customerservice@dpworld.ca

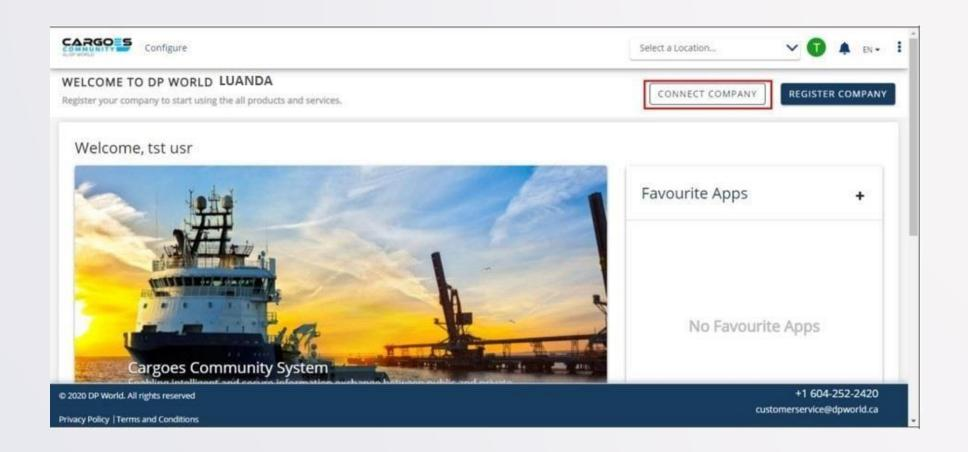






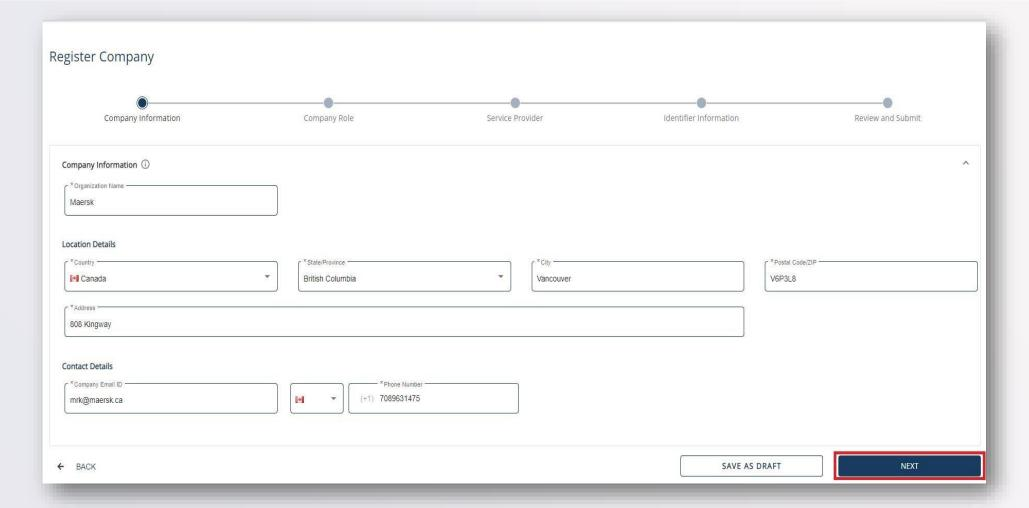
LOGIN

Step 2: One-Time Company Registration (For primary Company Admin only)





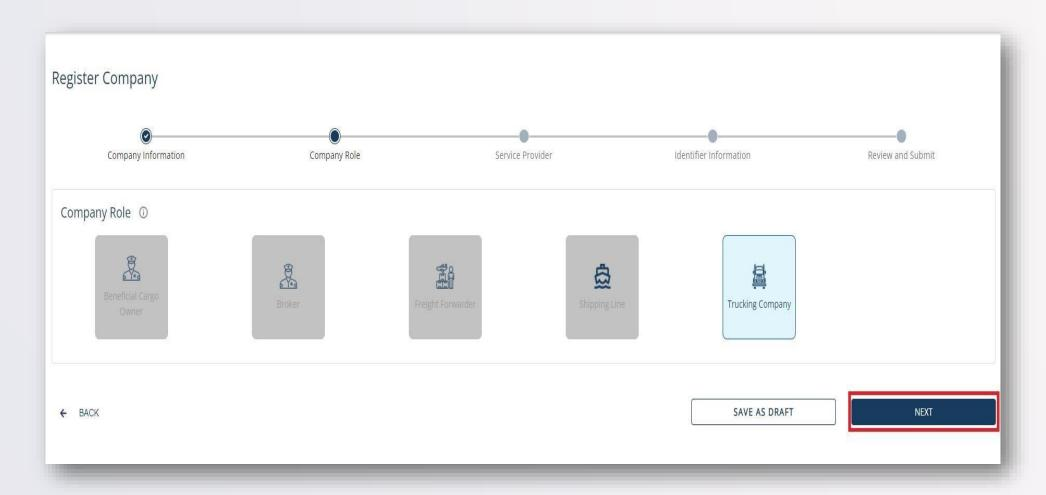
REGISTER COMPANY



FILL IN COMPANY INFORMATION

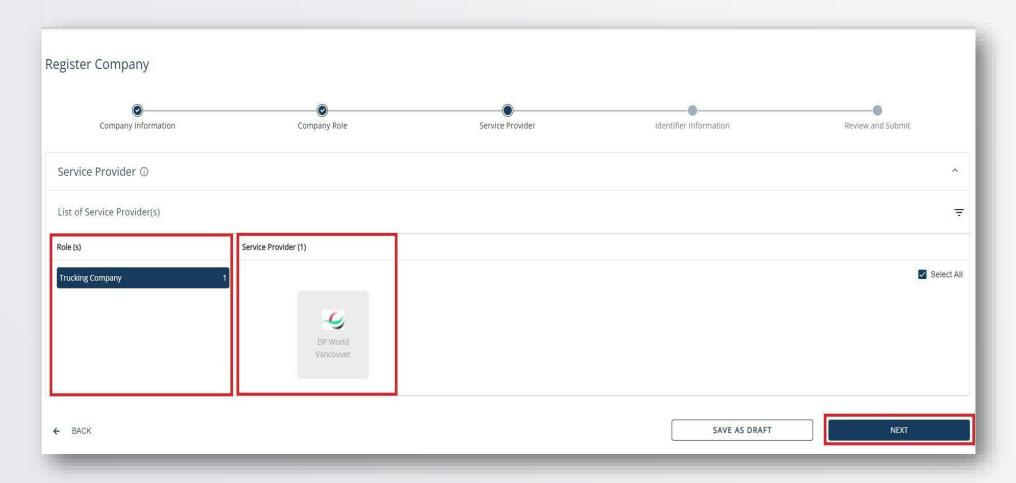
Note: Company Email ID does not have to be unique





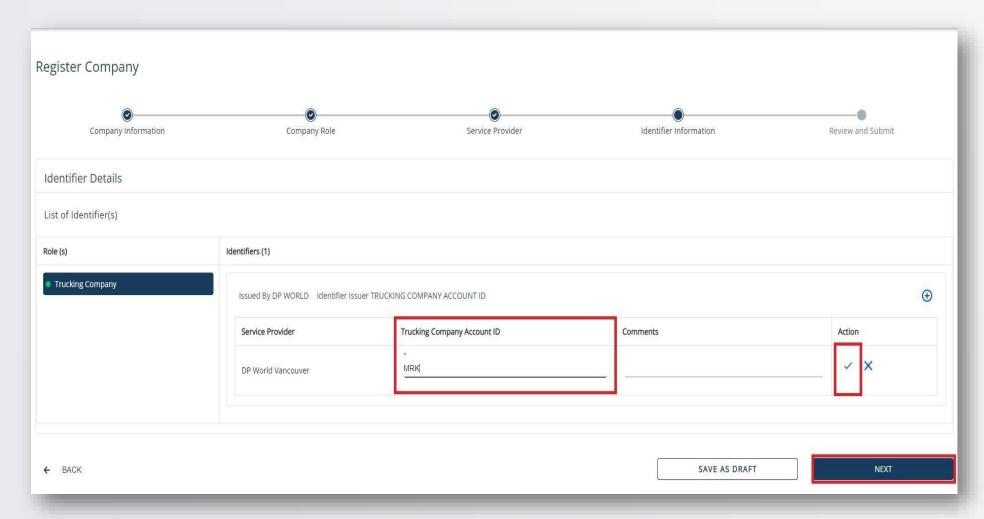


SELECT COMPANY ROLE



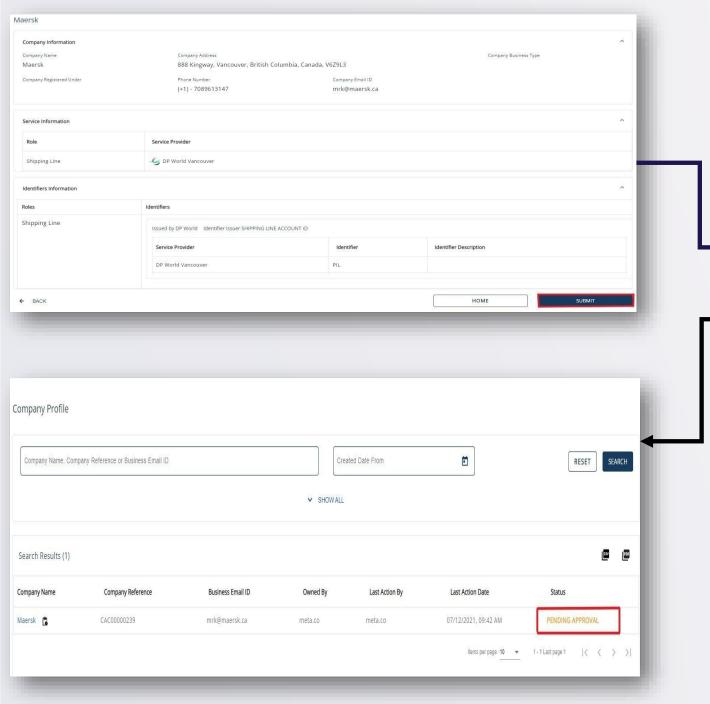
SELECT SERVICE PROVIDER "DP World Luanda"

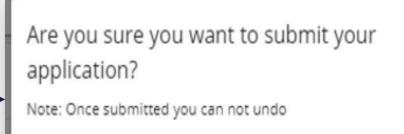






ENTER ACCOUNT ID



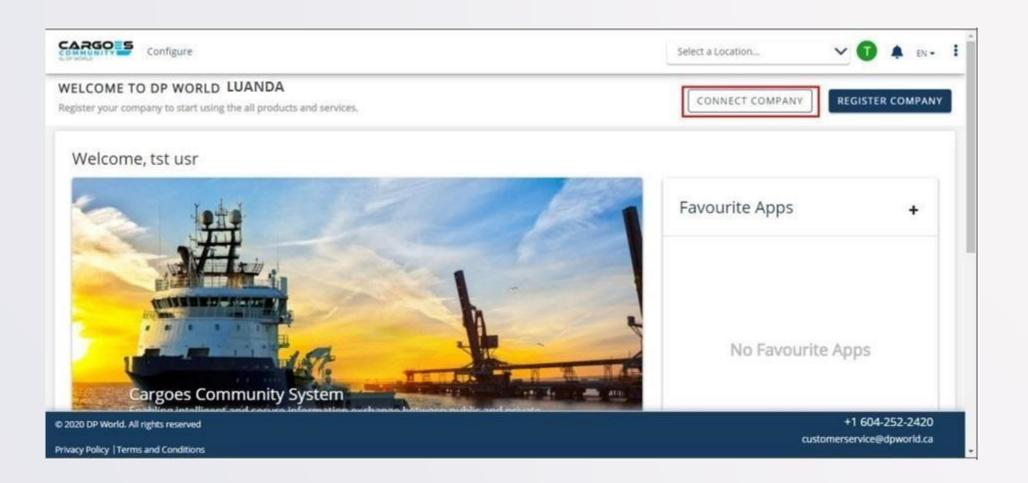




SUBMIT

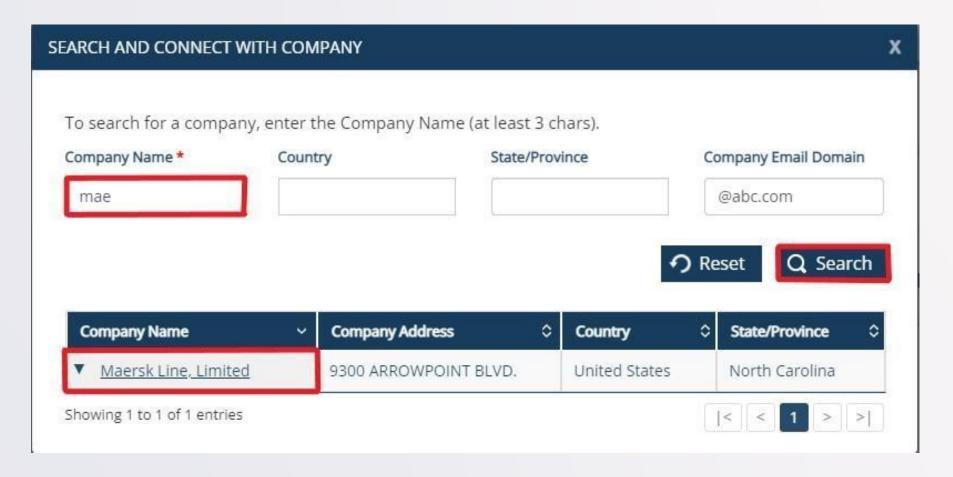
Note: You will be notified by email once your application has been approved or rejected

Step 3: Connect With Company





SELECT 'CONNECT COMPANY'



SEARCH FOR YOUR COMPANY



CONNECT WITH COMPANY

Are you sure you want to connect with Maersk Line, Limited?

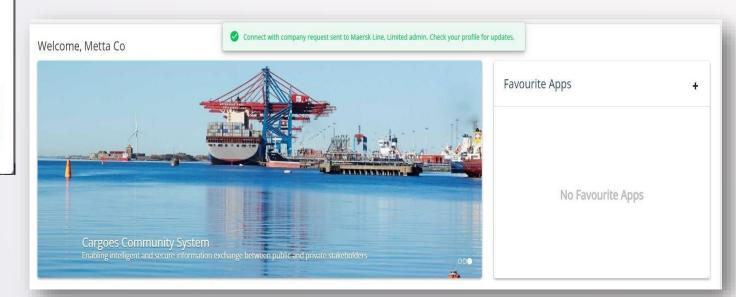
Requests will be processed within 3-5 working days.

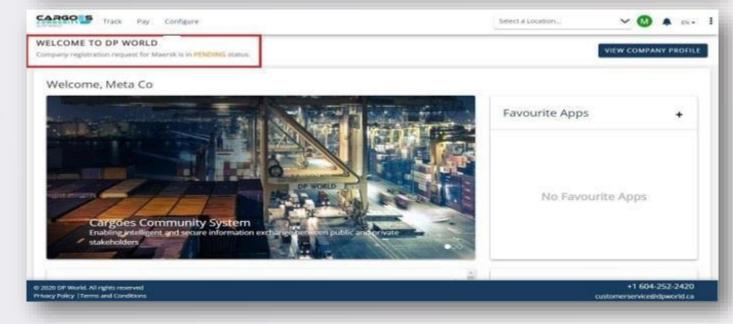






SEND REQUEST





Step 4: Approve/Reject Connection Requests (For Company Admins only)



Search & Connect Request

Dear Admin.

The user jimhill@dispostable.com has requested to join your company AQUATRANS DISTRIBUTORS INC on the DP World Canada's Cargoes Community System

You will grant access to user jimhill@dispostable.com to your company profile by approving this request. The access can be edited and customized to meet the needs of your business.

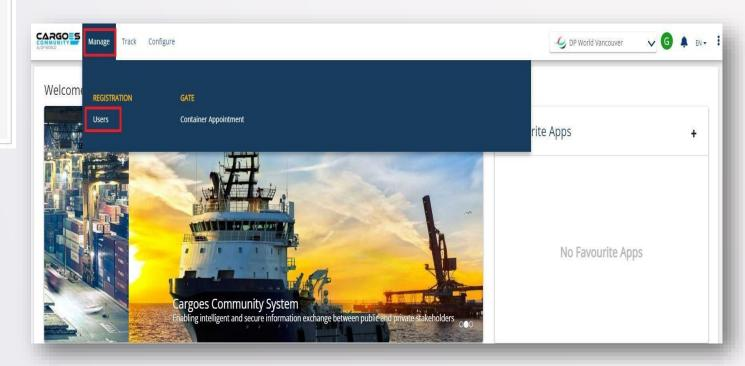
Please add user to process this request.

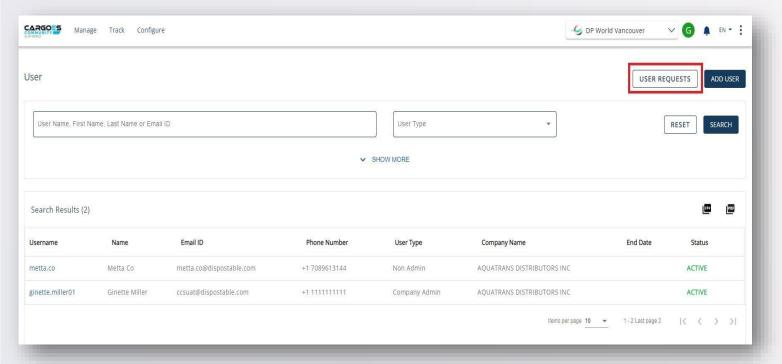
You are entitled to deny access if this user is not part of your organization.

This is a system-generated message from Cargoes Community Support



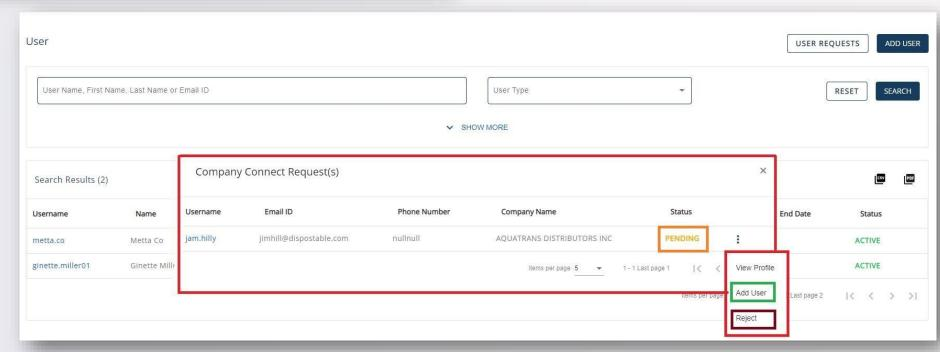
MANAGE USER REQUESTS

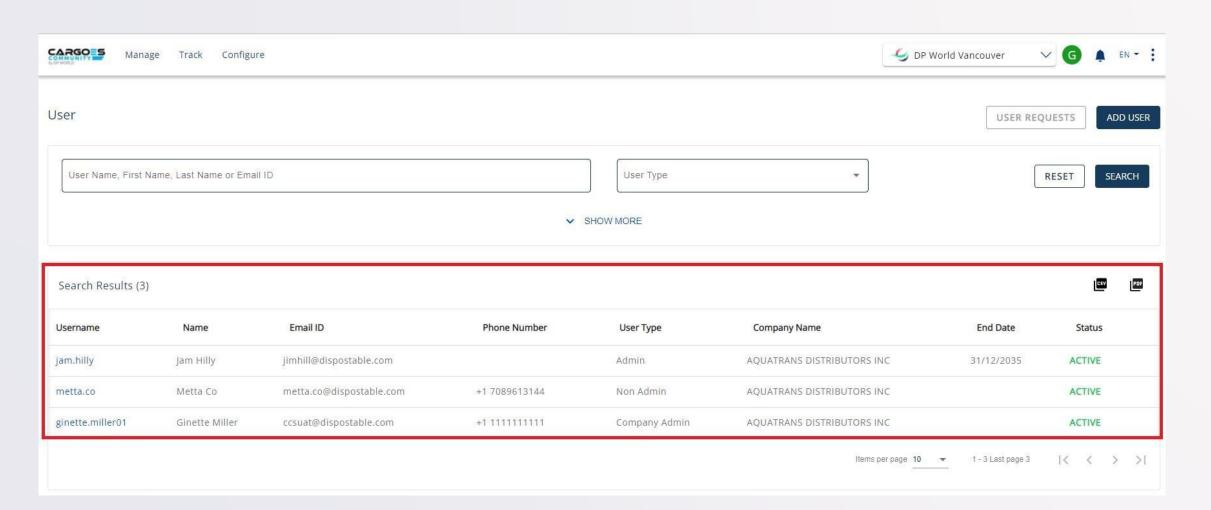






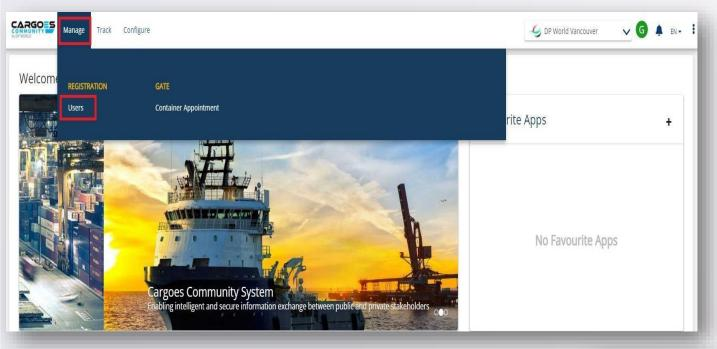
ADD or REJECT





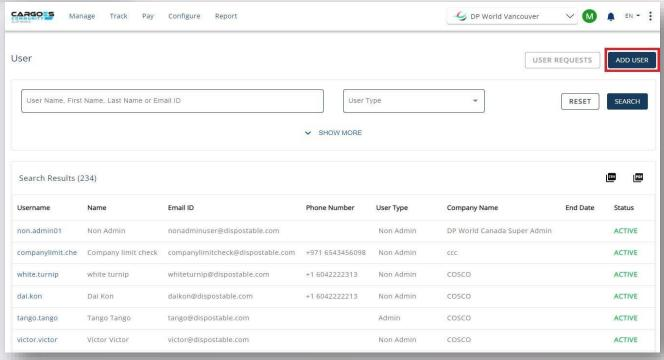


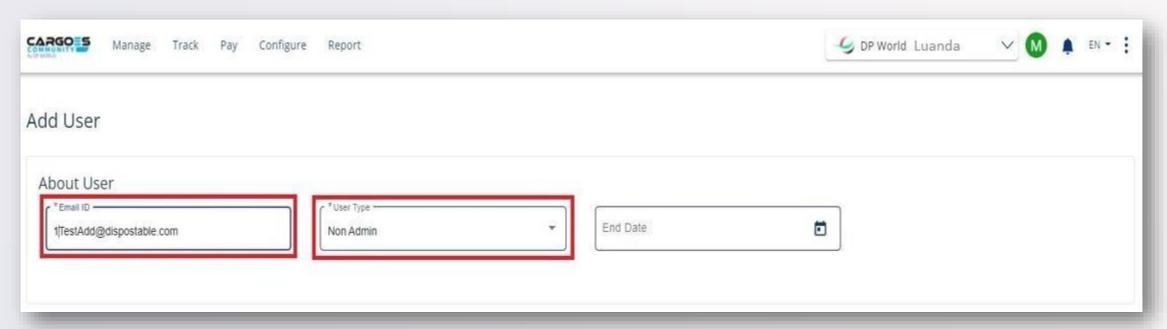
Step 5: Add Company Users (For Company Admins only) (optional)





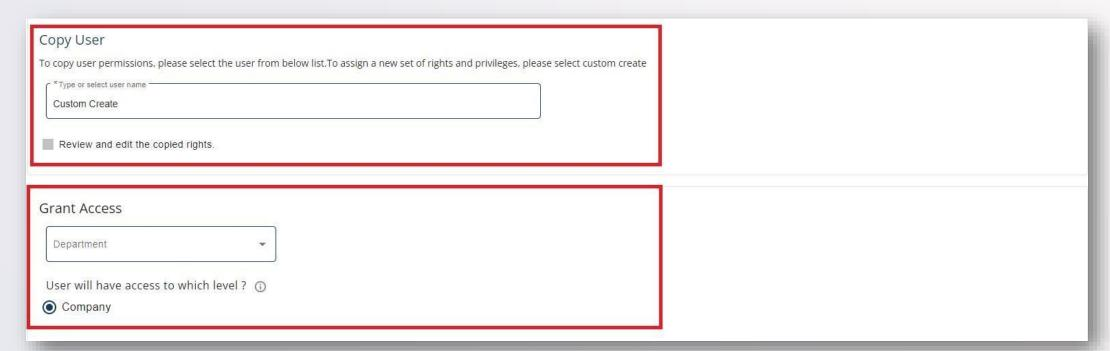
ADD COMPANY USER





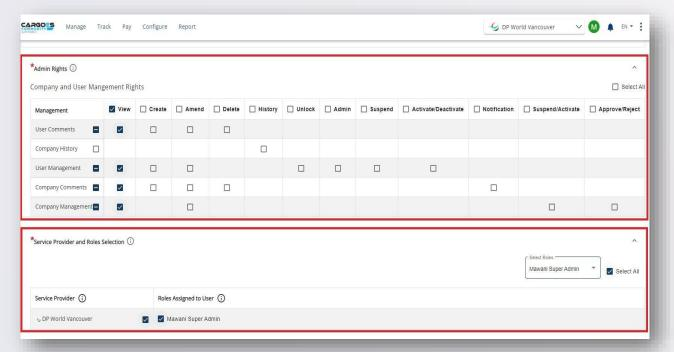


USER EMAIL ID & USER TYPE



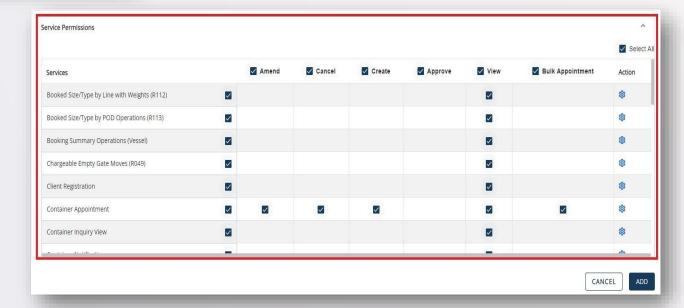


COPY USER OR CUSTOM CREATE





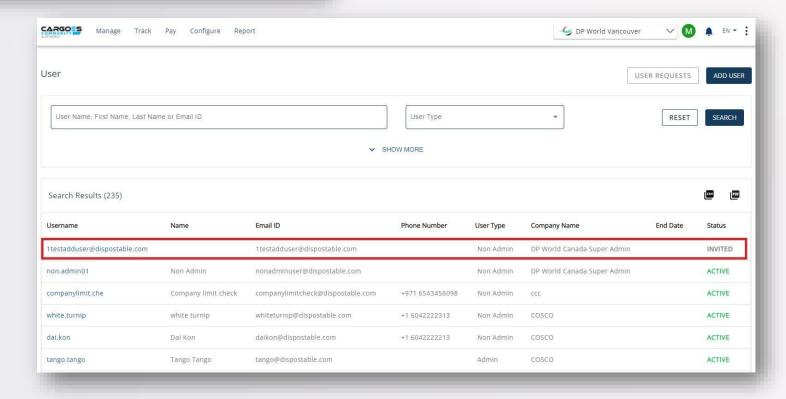
CUSTOM CREATE: SELECT ADMIN RIGHTS & SERVICE PERMISSIONS



								Select A
Services		Amend	✓ Cancel	Create	Approve	✓ View	Bulk Appointment	Action
serieumeu riepores	-					Name 1		~
Service Announcement								\$
Fimeslot Management	\checkmark							©
Truck Visit Appointment								183
Trucking Company Assignment								愈
Jser Management								193
Nork Order Rail Activity by Vessel (R045)								©
ard Damage Detail (R149)								®



SELECT "ADD" TO INVITE USER



Invitation to join DP World Luanda Cargoes Community System!

Greetings!

You are invited to join DP World Luanda Cargoes Community System.

The Cargoes Community System is DP World Luanda newly enhanced web-based solution that has replaced the Lynx Customer Service Portal for cargo management and tracking vessels and shipments at DP World Vancouver marine terminal.

The Cargoes Community System will continue to provide all of the legacy system's key services, including bulk container appointment requests, credit card payment, and container-based event notifications. It will also offer additional automated services such as truck visit appointments for multiple container transactions and speed gate management.

Click Here to JOIN Cargoes Community.

You may copy/paste the below link into your browser

Click Here

Regards, DP World Customer Service Cargoes Community System customerservice@dpworld.ca

Contact Us

Vancouver Office T: 604.252.2420| E: customerservice@dpworld.ca Nanaimo Office T: 250.722.2290 | E: john.darbyshire@dpworld.com Prince Rupert T: 250.624.2124 ext. 2333 | E: customerservice@prr.dpworld.ca

Fraser Surrey T: 604-581-2233

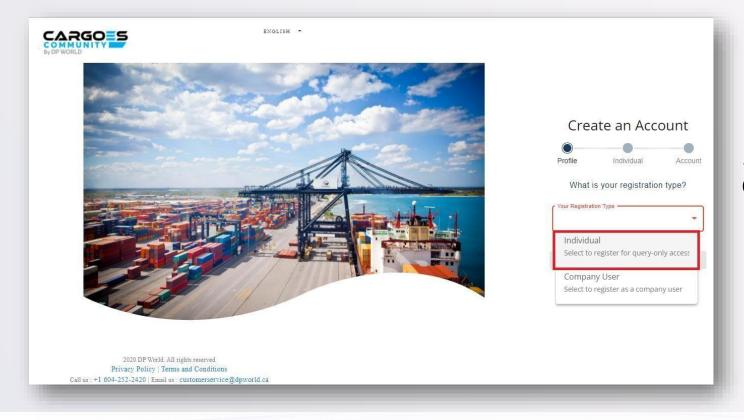
INVITATION EMAIL SENT TO USER



INDIVIDUAL USER



User Registration



NOTE:

All other steps are same as Company User Registration

NEED HELP?

Access CCS link

Download Training Material





luandaccs.support@dpworldluanda.com



THANK YOU