



LG94

94,452 SQ FT (8,775 SQ M) PRIME LOGISTICS OPPORTUNITY WITH POTENTIAL TO EXTEND TO 138,493 SQ FT

AVAILABLE NOW | SAT NAV: SS17 9DY POSSIBILITY IS JUST A QUESTION OF LOGISTICS





YOUR IDEAL SPACE IN THE VERY BEST PLACE

We are London Gateway Logistics Park, perfectly positioned to serve local, national and international markets.

LG94 is a highly-specified logistics facility, available to let now. An option to extend the unit by a further 44,000 sq ft is available.

OUR CURRENT OCCUPIERS INCLUDE:



MERS 9 L Ш Π









SUPERB TRANSPORT CONNECTIVITY

Just 10 miles from M25 (Junction 30) and 28 miles from central London.



ENHANCE YOUR SUPPLY CHAIN

Directly linked to the UK's most advanced deep sea port and rail network.



EXCELLENT LABOUR CATCHMENT

A large, young, engaged and skilled workforce available, connected via established public transport links.



EXCEPTIONAL QUALITY

BREEAM 'Outstanding' and EPC 'A' rating and the ability to optimise building operations.



WELL MANAGED ESTATE

24 hour roaming security patrols.



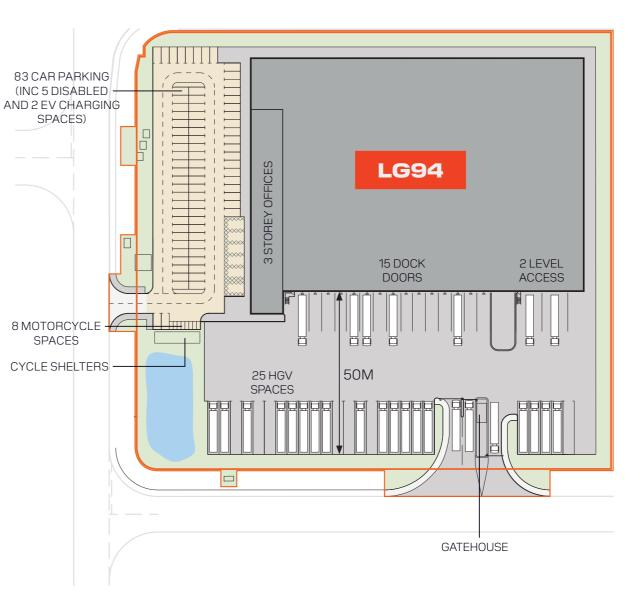
PLANET MARK

Construction of building Planet Mark Certified, with construction and embodied CO2e emissions and savings calculated.



12.5M CLEAR INTERNAL HEIGHT24/7/365 ACCESSTHREE STOREY OFFICESBREEAM 'EXCELLENT'50M SECURE YARDSOLAR PVSEPC 'A' RATED83 CAR PARKING SPACES

INDICATIVE GIA	SQFT	SQM
Warehouse	71,513	6,644
Office (3 storeys)	21,182	1,968
Plant Room	1,757	163
Total (GIA approx)	94,452	8,775



SUPERB SPECIFICATION AS STANDARD:

WAREHOUSE

- 12.5m internal clear height
- 50kN/m² floor loading
- 15 dock doors
- 2 level access doors
- Solar PVs
- High level sprinklers
- 15% roof lights

OFFICES

- Three storey offices
- LED lighting with
 PIR system
- VRF heating/cooling system

EXTERNAL

- LED security lighting
- 50m service yard
- 25 HGV parking spaces
- 83 car parking spaces including 5 disabled and 2 EV charging
- 20 cycle parking spaces
- Gatehouse
- Male and female shower/locker rooms

138,493 SOFT LOGISTICS FACILITY EXTENDED OPTION CAN BE READY FOR OCCUPATION 04 2024

83 CAR PARKING (INC 5 DISABLED – ND 2 EV CHARGING SPACES)

8 MOTORCYCLE SPACES

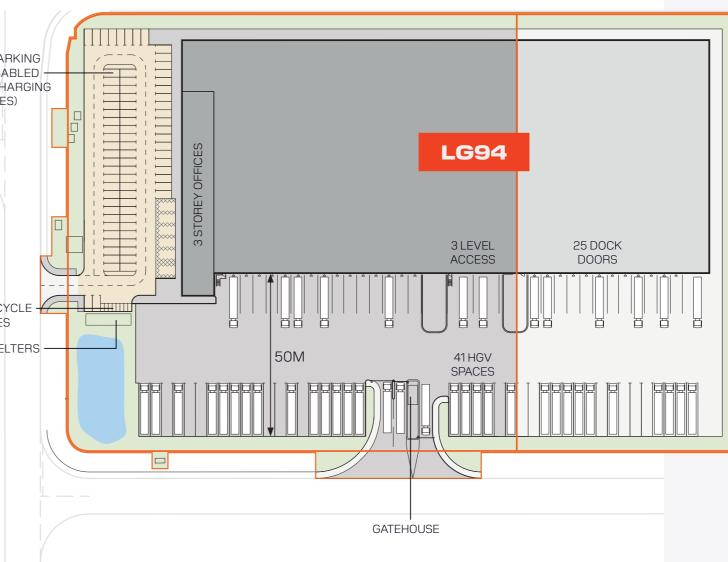
CYCLE SHELTERS ·

12.5M CLEAR INTERNAL HEIGHT

50M SECURE YARD

24/7/365 ACCESS SOLAR PVS THREE STOREY OFFICES EPC 'A' RATED BREEAM 'EXCELLENT' 83 CAR PARKING SPACES

INDICATIVE GIA	SQ FT	SQM
Warehouse	115,403	10,721
Office (3 storeys)	21,333	1,982
Plant Room	1,757	165
Total (GIA approx)	138,493	12,868



SUPERB SPECIFICATION AS STANDARD:

WAREHOUSE

- 12.5m internal clear height
- 50kN/m² floor loading
- 25 dock doors
- 3 level access doors
- Solar PVs
- High level sprinklers
- 15% roof lights

OFFICES

- Three storey offices
- LED lighting with
 PIR system
- VRF heating/cooling system

EXTERNAL

- LED security lighting
- 50m service yard
- 41 HGV parking spaces
- 83 car parking spaces including 5 disabled and 2 EV charging
- 20 cycle parking spaces
- Gatehouse
- Male and female shower/locker rooms



CGI image of the extended single unit

0.00

-0



PROMOTING A HEALTHIER WORK/LIFE BALANCE

At London Gateway you will benefit from a good public transport network, landscaped cycle and walking paths, and on-site cycle parking, all geared towards promoting healthier and more environmentally friendly journeys.


All buildings on the Park are surrounded by green landscaping, dedicated walking and cycle paths throughout, ideal for a spot of lunchtime exercise or a walking meeting.

Two eateries are located on site, Marlon's Bistro and a café at No.1 London Gateway, whilst other local shops, supermarkets, parks and recreational areas are just minutes away.



READY TO WORK

Benefiting from a young, logistics-focused workforce on our doorstep.



760,000

economically active residents of working age (16-64) within a 30 min drivetime

2,000

residents looking for work within a 30 min drivetime

50,000

new households under construction in the next 5 years within a 30 min drive

70,000

increase in working age population over the next 20 years (a rate of more than three times the national average)

Source: Savills report 2022



RAIL CONNECTIVITY

We run multiple rail services per day to all corners of the UK through 3 carriers. Trains to mainland Europe can be run via the Channel Tunnel.

We offer logistics and shipping companies, retailers and manufacturers a unique opportunity to work more efficiently and sustainably, closer to key consumer markets, in turn reducing road miles and offering a full service on one site.

We are committed to reducing our environmental footprint whilst providing cost savings to our customers. By using our dedicated rail terminals, we remove 300,000 HGV journeys from UK roads per year*. Each tonne of freight transported by rail can reduce carbon emissions by 76 per cent on average compared to HGV, whilst providing a fast and reliable link to the UK and international markets.

• Birmingham Birmingham • Hams Hall Rotherham Wakefield Trafford Manchester I iverpool l eeds Coatbridge International Freightliner GR Rail DB / Maritime DB / Maritime Freightliner Freightliner Freightliner GB / Maritime LONDON GATEWAY

50+ rail services per week



HGV journeys removed from UK road per year*

76%

reduction in carbon emissions per tonne of freight transported by rail compared to HGV³



READING

*Across both London Gateway and Southampton ports

SWL41

TO FIND A BETTER LOCATION, YOU'LL HAVE TO GO A LONG WAY






from the A13 with short links to the A127. A128 and A130 - all maior A roads

10_{MILES} BMILES from the port of Tilbury from the M25 (Junction 30)

28 MII ES

from the centre of London and on the doorstep of the densely populated home counties and London consumer market

SAT NAV: SS17 9DY WHAT3WORDS: ///SPINE.SHINY.CHIEF

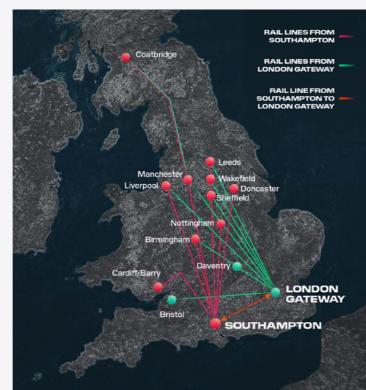


SUPPLY CHAIN ENHANCEMENT

We harness our infrastructure, expertise and customer service to deliver smarter trade solutions in the UK, that create a better future for everyone.

In an unpredictable and ever-challenging marketplace, our UK set up enables occupiers to serve key UK and European markets seamlessly.

Whether an organisation is seeking to reduce the carbon footprint generated by its supply chain, looking to reduce its cost-to-serve or simply looking for greater certainty and reliability through its logistics operations, we are a leading supply chain partner and trade enabler that can deliver bespoke solutions.



An industrial location offering flexibility, scalability and connectivity: The perfect place for business growth.

We're London Gateway Logistics Park, a 9.25 million sq ft site for the development of distribution, logistics and manufacturing facilities.


Buildings can be developed on a build-to-suit basis, from 20,000 sg ft, to 1.6 million sg ft, with a track record of delivering high quality buildings on time and to budget.

Competitive lease terms are available. During that time with us, occupiers get access to the Logistics Park's estates team aftercare service, the opportunity to tap into its in-house supply chain expertise as well as the opportunity to benefit from Freeport Status.

And it's not just within the UK that we are delivering world class logistics sites like this. We offer smarter trade solutions in more than 80 countries around the world and are the organisation behind the hugely successful Jebel Ali Free Zone in Dubai, home to over 7,000 businesses.

LONDON GATEWAY LOGISTICS PARK

We enjoy an unmatched location adjacent to our port, one of the UK's most efficient and best located gateways - complete with customs inspection facility. The site is linked by rail, road and water to all of the UK's key freight destinations.









Jeremy Cracknell Senior Director - Park Development +44 (0) 1375 648 305 jeremy.cracknell@dpworld.com

Kofi Ofosu-Asare Director - Park Development

+44 (0) 1375 648 301

Kofi.ofosu-asare@dpworld.com

Jim O'Connell +44 (0) 7768 070 248 J.O'Connell@alennv.co.uk

Daniel Wink +44 (0) 7717 545 532 D.Wink@glenny.co.uk Toby Green +44 (0) 7870 555 716 tgreen@savills.com

John Madocks Wright +44 (0) 7807 999 635 jmwright@savills.com

Natasha Ryan +44 (0) 7812 760 310 natasha.ryan@savills.com

DPWORLD.COM/LONDON-GATEWAY/LOGISTICS-PARK

Conditions under which particulars are issued: Savills and Glenny for themselves and for the vendors or lessors of this property whose agents they are give notice that: (i) the particulars are set out as a general outline only for the guidance of intended purchasers or lessees, and do not constitute, nor constitute part of, an offer or contract; (ii) all descriptions, dimensions, reference to condition and necessary permissions for use and occupation, and other details are given without responsibility and any intending purchasers or tenants should not rely on them as statements or representations of fact but must satisfy themselves by inspection or otherwise as to the correctness of them; (iii) no person in the employment of Savills or Glenny has any authority to make or give any representation or warranty whatever in relation to this property. 16578 01.24 tasselldesign.co.uk